

Richard Woods, Georgia's School Superintendent "Educating Georgia's Future"

Georgia Special Needs Scholarship Program End of School Year Report 2015-2016 School Year

For the Georgia General Assembly per O.C.G.A. § 20-2-2118

Georgia Department of Education

Table of Contents

Contents

Table of Contents	i
Executive Summary	1
Program Overview	2
2015-2016 School Year - Student Participation by Ethnicity	3
2015-2016 School Year - Student Participation by Gender	4
2015-2016 School Year - Student Participation by Disability Type	5
2015-2016 School Year - Student Participation by Grade Level	6
2015-2016 School Year - School System of Origin for Georgia Special Needs Scholarship Students	7
Map: 2015-2016 School Year - School Systems where Georgia Special Needs Scholarship Priv Schools Located	
2015-2016 School Year - Student Participation by Ethnicity	12
2015-2016 School Year - GSNS Average Tuition Costs by Private School Providers	19

Executive Summary

Senate Bill 10 as signed into law on May 18, 2007, created the Georgia Special Needs Scholarship (GSNS) Program which allows parents of eligible special needs students to transfer their children to another public school, public school system, state school, or approved participating private school. On July 1, 2013, OCGA § 20-2-2114 was amended to authorize the State Board of Education to waive the prior school year requirement on a case-by-case basis for specific medical needs of a student upon the request of a parent or guardian. On July 1, 2015, OCGA § 20-2-2114 was further amended so that prior year enrollment in a Georgia public school requirement shall not apply if the student's parent is an active duty military service member stationed in Georgia within the previous year.

This report represents the results for the 2015-2016 school year as required by O.C.G.A. § 20-2-2118, which stipulates that the Governor's Office of Student Achievement, in conjunction with the Georgia Department of Education (GaDOE) shall provide the General Assembly with a report regarding the scholarship program for the previous fiscal year. This was the ninth school year the GSNS Program was administered.

2015-2016 Program Highlights

- Number of participating private schools increased from 245 to 260 private schools.
 - → 17 was the average number of students enrolled in each private school.
 - → 0-176 was the range of students enrolled in each private school.
 - → 25 participating private schools did not enroll any students under the GSNS Program.
- Total student participation in the program increased from the previous school year by **511** with **4,154** students enrolled in private schools.
- 2,846 students continued their participation in the program from the previous school year.
- Of the **4,154** students enrolled:
 - → 32% Female, 68% Male.
 - → **34.79%** Black, **56.45%** White, and **8.76%** Asian/Hispanic/Native American/Multi-Racial.
 - → 30.3% had a disability type of Specific Learning Disability.
 - → 27.9% had a disability type of Other Health Impairment.
 - \$23,495,631 was paid in fiscal year 2016 for scholarships to students.
 - \$5,656 was the average annual scholarship amount for students.
 - \$1,000 \$53,000 was the range of tuition of private schools participating in the GSNS Program.

Program Overview –

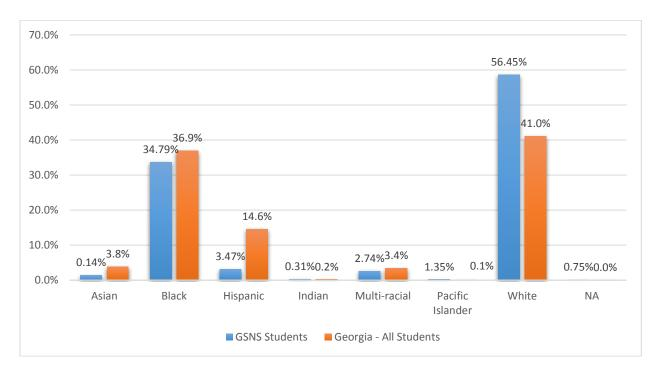
2015-2016 Georgia Special Needs Scholarship Program

Burney of Consulting	
Program Information	Count
Total number of students receiving scholarships at start of the	4,154
2015-2016 school year.	
Total number of new private schools submitting an application	16
for participation in the 2015-2016 school year.	
Number of new private schools participating in the GSNS	15
Program for the 2015-2016 school year.	
Number of private schools returning from 2015-2016 school	245
year.	
Total number of private school participating in GSNS for 2015-	260
2016 school year.	
Total number of private schools with enrolled GSNS students.	235
Highest enrollment in a single school.	177
Range of student enrollment in participating private schools.	1-177
Average number of scholarship students per school.	18
Georgia public school systems impacted by scholarship student	128
withdrawals.	
Range for number of students withdrawing from a Georgia	1-524
public school system to use the scholarship at an authorized	
private school.	
Financial Information	Amounts
Total scholarship payments statewide for FY16.	\$23,495,631
Range of annual scholarship amounts for GSNS students.	\$580 - \$14,519
Average annual scholarship amount.	\$5,656
Average tuition amount of participating private schools	\$13,382
Range of tuition amounts of participating private schools.	\$1,000 - \$53,000

2015-2016 School Year- Student Participation by Ethnicity

Race/ Ethnicity	Asian	Black	Hispanic	Indian	Multi- racial	Pacific Islander	White	Not Available	Total
GSNS Students	6	1,445	144	13	114	56	2,345	31	4,154
GA Students*	66,453	648,747	256,080	3,453	59,390	1,967	721,121	0	1,757,211
GSNS Percentage	0.14%	34.79%	3.47%	0.31%	2.74%	1.35%	56.45%	0.75%	100%
GA Percentage	3.78%	36.92%	14.57%	0.20%	3.38%	0.11%	41.04%	0.0%	100%

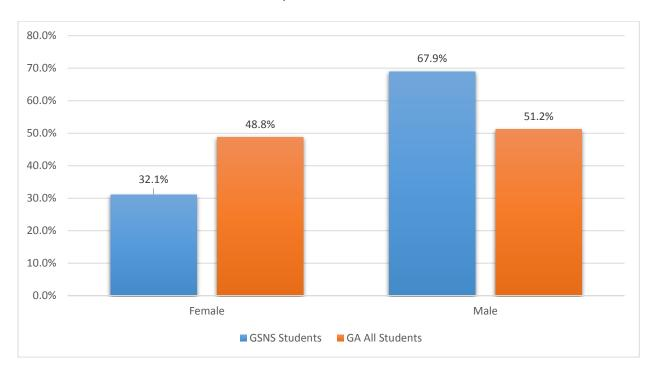
^{*}Enrollment from first FTE count of 2015-2016 school year.



2015-2016 School Year- Student Participation by Gender

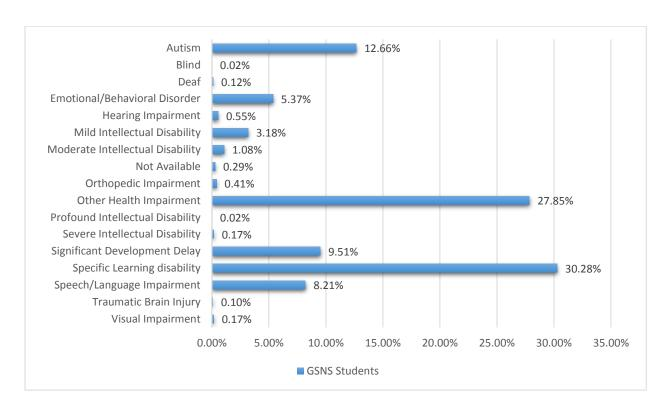
	Female	Male	Total
GSNS Students	1,335	2,819	4,154
GA Students*	857,764	899,447	1,757,211
GSNS	32.1%	67.9%	100%
Percentage			
GA	48.8%	51.2%	100%
Percentage			

^{*}Enrollment from first FTE count of 2015-2016 school year.



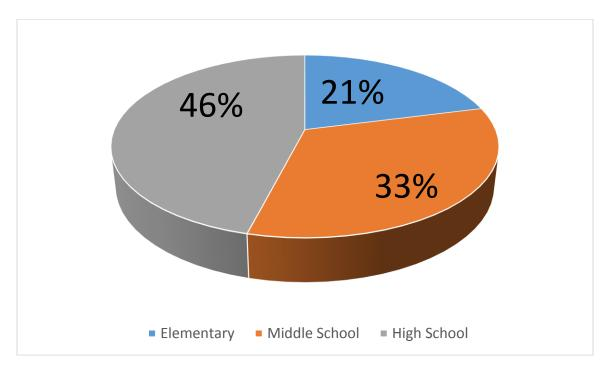
2015-2016 School Year- Student Participation by Disability Type

Primary Area of Exceptionality	Number	Percent
Autism	526	12.66%
Blind	1	0.02%
Deaf	5	0.12%
Emotional/Behavioral Disorder	223	5.37%
Hearing Impairment	23	0.55%
Mild Intellectual Disability	132	3.18%
Moderate Intellectual Disability	45	1.08%
Not Available	12	0.29%
Orthopedic Impairment	17	0.41%
Other Health Impairment	1,157	27.85%
Profound Intellectual Disability	1	0.02%
Severe Intellectual Disability	7	0.17%
Significant Development Delay	395	9.51%
Specific Learning disability	1,258	30.28%
Speech/Language Impairment	341	8.21%
Traumatic Brain Injury	4	0.10%
Visual Impairment	7	0.17%
Grand Total	4,154	100.00%



2015-2016 School Year- Student Participation by Grade Level

Grade Level	Number	Percent
Elementary	876	21%
Middle	1,353	33%
High	1,925	46%
Total	4,154	100%



2015-2016 School Year- School System of Origin for Georgia Special Needs Scholarship Students

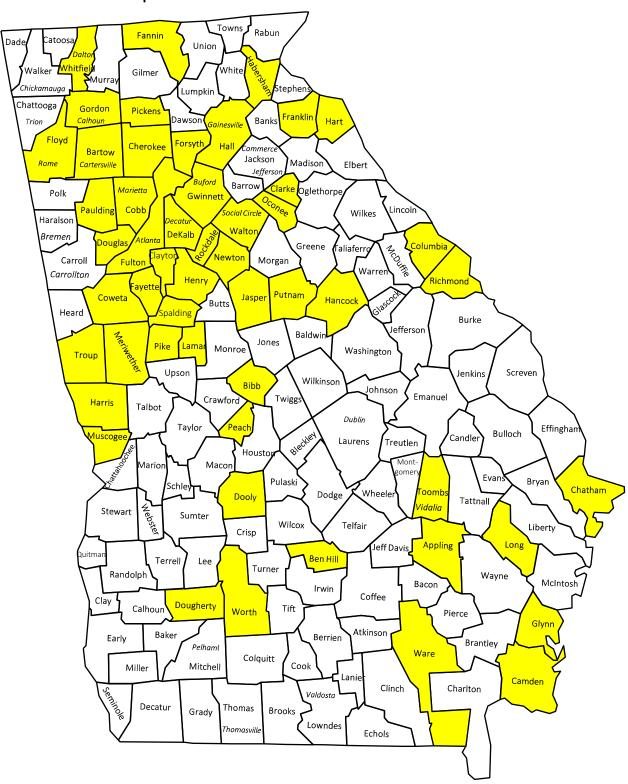
School System	Number of Students	Percentage of Students Enrolled in GSNS Program
Atlanta Public Schools	270	6.50%
Baldwin County	12	0.29%
Banks County	1	0.02%
Barrow County	14	0.34%
Bartow County	8	0.19%
Ben Hill County	20	0.48%
Bibb County	44	1.06%
Bleckley County	1	0.02%
Brantley County	7	0.17%
Bryan County	8	0.19%
Bulloch County	3	0.07%
Butts County	13	0.31%
Calhoun City	1	0.02%
Camden County	28	0.67%
Carroll County	8	0.19%
Carrollton City	2	0.05%
Cartersville City	4	0.10%
Chatham County	262	6.31%
Chattooga County	1	0.02%
Cherokee County	82	1.97%
Clarke County	12	0.29%
Clayton County	94	2.26%
Cobb County	524	12.61%
Coffee County	1	0.02%
Columbia County	28	0.67%
Coweta County	64	1.54%
Crawford County	6	0.14%
Dalton City	5	0.12%
Dawson County	4	0.10%
Decatur City	19	0.46%
DeKalb County	457	11.00%
Dodge County	2	0.05%
Dougherty County	4	0.10%
Douglas County	71	1.71%
Effingham County	10	0.24%
Elbert County	10	0.24%
Evans County	1	0.02%

School System	Number of Students	Percentage of Students Enrolled in GSNS Program
Fannin County	5	0.12%
Fayette County	116	2.79%
Floyd County	10	0.24%
Forsyth County	136	3.27%
Franklin County	10	0.24%
Fulton County	496	11.94%
Gainesville City	6	0.14%
Gilmer County	1	0.02%
Glascock County	1	0.02%
Glynn County	27	0.65%
Gordon County	3	0.07%
Gwinnett County	271	6.52%
Habersham County	7	0.17%
Hall County	15	0.36%
Hancock County	1	0.02%
Harris County	9	0.22%
Hart County	24	0.58%
Henry County	169	4.07%
Houston County	6	0.14%
Irwin County	4	0.10%
Jackson County	12	0.29%
Jasper County	4	0.10%
Jefferson City	1	0.02%
Jones County	3	0.07%
Lamar County	5	0.12%
Lee County	3	0.07%
Liberty County	3	0.07%
Lowndes County	1	0.02%
Lumpkin County	2	0.05%
Macon County	2	0.05%
Madison County	8	0.19%
Marietta City	11	0.26%
McDuffie County	2	0.05%
McIntosh County	2	0.05%
Meriwether County	16	0.39%
Mitchell County	1	0.02%
Monroe County	2	0.05%
Montgomery County	1	0.02%
Morgan County	1	0.02%

School System	Number of Students	Percentage of Students Enrolled in GSNS Program
Murray County	2	0.05%
Muscogee County	38	0.91%
Newton County	102	2.46%
Oconee County	6	0.14%
Oglethorpe County	3	0.07%
Paulding County	56	1.35%
Peach County	10	0.24%
Pickens County	3	0.07%
Pierce County	3	0.07%
Pike County	10	0.24%
Polk County	2	0.05%
Pulaski County	4	0.10%
Putnam County	3	0.07%
Richmond County	23	0.55%
Rockdale County	20	0.48%
Rome City	1	0.02%
Screven County	1	0.02%
Social Circle City	2	0.05%
Spalding County	71	1.71%
State Charter Schools II-Atlanta Heights	/1	1.7170
Charter School	1	0.02%
State Charter Schools II-Coweta Charter		
Academy	2	0.05%
State Charter Schools II-Fulton Leadership		
Academy	2	0.05%
State Charter Schools II-Ivy Preparatory		0.020/
Academy At Gwinnett Inc.	1	0.02%
State Charter Schools-Cherokee Charter Academy	4	0.10%
State Charter Schools-Georgia	7	0.10/0
Connections Academy	9	0.22%
State Charter Schools-Georgia Cyber		
Academy	35	0.84%
State Charter Schools-Heritage		
Preparatory Academy School	1	0.02%
State Charter Schools-Ivy Preparatory		
Young Men's Leadership Academy Inc.	6	0.14%
State Charter Schools-Odyssey School	66	1.59%
State Charter Schools-Scholars Academy Charter School	4	0.020/
State Charter Schools-Utopian Academy	1	0.02%
for the Arts Charter School	1	0.02%

School System	Number of Students	Percentage of Students Enrolled in GSNS Program
State Schools-Atlanta Area School for the		
Deaf	1	0.02%
Stephens County	3	0.07%
Terrell County	1	0.02%
Thomas County	1	0.02%
Thomaston-Upson County	1	0.02%
Tift County	1	0.02%
Toombs County	2	0.05%
Troup County	51	1.23%
Grand Total	4,154	100.00%

Map: 2015-2016 School Year- School Systems where Georgia Special Needs Scholarship Private Schools Located



2015-2016 School Year- Student Participation by Ethnicity

*Totals for schools with less than 15 students enrolled are not reported.

School Name	Enrollment
ABC Montessori School - 50595	*
ABLE Christian School - 11356	*
Academe of the Oaks - 11333	*
Academy at North Fulton - 11164	*
Achievers Learning Academy - 11205	*
Advance Academy - 50596	18
Advance Learning Center - 50597	29
Agape Jr. Academy - 11213	*
Alexsander Academy - 50598	27
Alice Blount Academy - 50599	*
Annointed Word Christian School International - 50601	15
Appling Christian Academy - 11311	*
Arlington Christian School - 11316	*
Ash Tree Learning Center - 50602	83
Athens Christian School - 50603	23
Atlanta Academy The - 11326	*
Atlanta Country Day School - 50604	*
Atlanta Girl's School - 50605	*
Atlanta Jewish Academy - 11360	*
Atlanta Speech School - 50606	*
Atlanta STEM Academy - 11325	*
Augusta Christian Schools - 50607	33
Ava White Academy - 50609	21
Barnes Academy - 50610	28
Bedford School - 50612	82
Benjamin Franklin Academy - 11152	*
Berean Christian Academy - 11290	25
Berean Christian Junior Academy - 11166	*
Bible Baptist Christian School - 50613	*
Bible Baptist School - 11168	*
Blessed Trinity Catholic High School - 11169	*
Braddy Preparatory Academy - 50615	88

School Name	Enrollment
Brandon Hall - 50617	*
Braselton Christian Academy - 11215	27
Bridgeway Christian Academy - 50618	*
Brookwood Christian Language School - 50620	36
Brunswick Christian Academy - 50621	28
Byne Christian Academy - 50622	*
Byron Christian Academy - 50623	*
Calvary Christian School of Columbus - 11216	21
Camp Jewell - 11156	74
Campus The - 50625	57
Campus@Columbus - 11291	*
CAN Academy - 11170	37
Carolyn Barron Montessori School - 11292	*
Center Academy - 50626	47
Central Fellowship Christian Academy - 50627	*
CH Terrell Academy - 50628	*
Chatham Academy at Royce - 50629	46
Chaya Mushka Children's Home - 11334	*
CHEROKEE CHRISTIAN SCHOOLS INC - 297	*
Christian Heritage School - 50630	*
Chryalis Experiential Academy - 50631	*
ClearWater Academy - 50632	*
Closer Look Academy - 11211	*
Clover Leaf School - 11235	*
Community Christian School - 50633	21
Community School The - 50634	*
Cornerstone Christian Academy- Royston Loc - 11218	*
Cornerstone Preparatory Academy - 50637	*
Cornerstone Schools Inc 50638	*
Cottage School The - 50639	97
Covenant Christian Academy - 50641	*
Covenant Christian Ministries Academy - 50642	*
Covington Academy - 50643	96
Creekside Christian Academy - 50644	*
CrossPointe Christian Academy - 11315	*

School Name	Enrollment
Cumberland Academy of GA - 50645	55
Cumberland Christian Academy - 11159	23
Curtis Baptist School - 11206	*
Dawson Street Christian School - 50646	64
Decatur Adventist Junior Academy - 50647	*
Dominion Christian High School - 50648	30
Duluth Adventist Christian School - 11293	*
Eagles Landing Christian Academy - 50649	18
Eaton Academy - 50650	38
Evangel Temple Christian Academy - 50652	*
Evans Christian Academy - 50653	*
Faith Baptist Christian Academy - 50654	*
Faith Christian Academy - 11335	*
Faith Christian Academy of Griffin - 50655	39
Fayette Christian School - 50656	*
Fideles Christian School - 50657	*
Foundations for the Future - 50660	*
Friendship Christian School - 50661	26
Fullington Academy - 50662	*
Furtah Preparatory School - 50663	44
Gatewood Schools - 50666	*
Gerard Preparatory Academy - 50616	20
Grace Christian Academy - 11312	20
GracePoint School - 11219	*
Greater Atlanta Adventist Academy - 11161	*
Green Pastures Christian Schools - 50668	*
Greenforest McAlep Christian Academy - 50670	*
Griffin Christian High School - 11220	*
Hayden's Way - 50671	*
Heart of Hope Academy - 50672	*
Heirway Christian Academy - 11221	*
Heritage Christian Academy - 11208	*
Heritage Christian School - 50673	*
Hess Academy - 11295	*
Hirsch Academy - 50674	*

School Name	Enrollment
Holy Innocent's Episcopal School - 50675	*
Holy Spirit Preparatory School - 50676	*
Hope Springs Christain Learning Center - 11158	*
Horizon Christian Academy - 50681	17
Horizon Schools - 11337	*
Howard School - 50683	89
Imhotep Academy - 11223	*
Immaculate Conception Catholic Schools - 11338	*
In His Image Christian Academy - 11174	*
Jacob's Ladder - 50687	32
John Coble Elementary - 50688	*
John Hancock Academy - 50689	17
Joseph Sams School - 50690	28
Kaleidoscope ABA Inc - 50691	*
Kingfisher Academy - 50693	*
King's Way Christian School - 11297	*
Lafayette Christian School - 50694	20
LaGrange Academy - 11339	*
Legacy Community Academy - 50619	*
Life Christian Academy - 11299	88
Light of the World Christian Academy of Atlanta - 50696	33
Link School The - 11322	*
Lionheart School - 50699	21
Lithia Christian Academy - 50700	*
Living Way Christian Academy - 11153	*
Loganville Christian - 11300	*
Lyndon Academy - 50701	*
Maranatha Christian Academy - 11224	*
Masada Day and Preparatory School - 11225	*
McGinnis Woods Country Day School - 50702	*
MDE School LLC - 11157	26
Memorial Day School - 50703	60
Metropolitan Christian Schools - 11365	*
Mill Springs Academy - 50704	177
Miller's Military Academy - 50705	41

School Name	Enrollment
Mohammed Schools of Atlanta - 436	*
Montessori Academy at Sharon Springs - 50707	*
Montessori Children's House of North Forsyth - 50708	*
Montessorri at Vickery - 11340	*
Mount Bethel Christian Academy - 11341	*
Mount Carmel Christian School - 50710	*
Mount de Sales Academy - 50711	*
MOUNT PARAN CHRISTIAN SCHOOL - 340	19
Mount Pisgah Christian School - 50712	*
Mount Vernon Presbyterian School - 11154	*
Mountain Area Christian Academy - 50713	*
New Beginning Christian School - 50714	*
New Creation Christian Academy - 50716	*
New Life Academy - 11313	36
New Life Technical Academy - 11226	*
North Cobb Christian School - 50717	16
Notre Dame Academy - 11321	*
Omega Learning Center- Acworth Loc - 50719	28
Omega Learning Center- Douglasville Loc - 50720	51
Omega Learning- Marietta Loc - 50721	*
Omega Learning- Suwanee Loc - 11301	*
Omega Lrng Center- Indian Hills - 11318	*
Omega Lrng Center- Woodstock - 11319	*
Omega Private Academy - 11342	*
Our Lady of Mercy Catholic HS - 50722	*
Paideia School - 50724	*
Peachtree Academy Private School - 50726	16
Peoples Baptist Academy - 11160	*
Perimeter Christian School - 50727	16
Phyl's Academy of Preparatory School - 50728	*
Piedmont School of Atlanta - 11317	*
Porter Academy - 50729	36
PRINCE AVENUE CHRISTIAN SCHOOL - 372	*
Providence Christian Academy - 50731	*
Renaissance Christian Academy - 11357	17

Riverside Military Academy - 50732 Robert Toombs Christian Academy - 11228	31 *
	*
Sage School - 50734	19
Saint Andrew's School - 11303	*
Saint Anne-Pacelli Catholic School - 11231	*
Saint Francis Cabrini Catholic School - 11304	*
Saint George's Episcopal School - 11305	*
Saint John Academy - 11320	*
Saint Joseph Catholic School - 50736	*
Saint Joseph's Catholic School - 11232	*
Saint Martin's Episcopal - 11306	*
Schenck School - 50740	37
Sherwood Christian Academy - 50741	*
Shiloh Christian Academy - 11233	*
Shiloh Hills Christian School - 50742	*
Shoal Creek Adventist School - 11363	*
Skipstone Academy - 50743	75
Sola Fide Lutheran School - 11234	*
Solid Foundation - 50744	*
Solid Rock Academy - 50745	34
Sophia Academy - 50746	36
Southside Christian School - 50748	40
Southwest Atlanta Christian Academy - 50749	*
Sparks Christian Academy - 50750	*
Special Needs School of Gwinnett - 50751	24
ST. FRANCIS DAY SCHOOL - 272	165
ST. PAUL LUTHERAN SCHOOL - 923	*
Stepping Stones Educational Therapy Ctr Inc 50752	34
Strong Rock Christian School - 11307	*
Strong Wall Academy - 50754	28
Summit Autism Center of Atlanta - 50755	*
Tattnall Square Academy - 50756	*
The Bridge Academy - 11361	*
The Bridge of Georgia School - 11362	39
The Children's School - 11344	*

School Name	Enrollment
The Epstein School - 11345	*
The Friends School of Atlanta - 50758	*
The Heritage School - 11329	*
The Lighthouse - 50759	29
The SAE School - 11302	*
The Swift School - 50761	107
TLE Christian Academy - 50762	21
Torah Day School of Atlanta - 50763	*
Trinity Christian School of Sharpsburg - 50765	18
Trinity Prep of Loganville - 11210	41
Trinity School - 11237	*
Unity Christian School - 50766	*
Urban Christian Academy - 11346	*
Veritas Classical Schools - 50767	*
Victorious Kidz Christian Academy - 50768	*
Victory World Christian School - 50769	*
Waldorf School of Atlanta - 50770	*
Waverly Hall Christian Academy - 50771	16
Westminster Christian Academy - 50772	*
Westminster Schools of Augusta - 50773	*
Westridge Christian Academy - 11309	*
Whitefield Academy - 11162	*
Wildwood Christian Academy - 50774	*
William and Reed Academy - 11347	*
Wilson Academy - 11324	*
Woodfield Academy Inc 50775	44
Woodward Academy - 149	24
Yeshiva Ohr Yisrael of Atlanta - 11308	*
Grand Total	4154

2015-2016 School Year- GSNS Average Tuition Costs by Private School Providers

CCNC Drivete Calcal	Average Tuition
GSNS Private School	Cost
ABC Montessori School - 50595	\$9,991
ABLE Christian School - 11356	\$6,991
Academe of the Oaks - 11333	\$17,250
Academy at North Fulton - 11164	\$26,249
Achievers Learning Academy - 11205	\$6,200
Advance Academy - 50596	\$8,925
Advance Learning Center - 50597	\$6,083
Agape Jr. Academy - 11213	\$4,414
Alexsander Academy - 50598	\$14,481
Alice Blount Academy - 50599	\$10,500
Annointed Word Christian School International - 50601	\$6,407
Appling Christian Academy - 11311	\$4,000
Arlington Christian School - 11316	\$8,850
Ash Tree Learning Center - 50602	\$7,790
Athens Christian School - 50603	\$7,011
Atlanta Academy The - 11326	\$13,200
Atlanta Country Day School - 50604	\$21,000
Atlanta Girl's School - 50605	\$21,950
Atlanta Jewish Academy - 11360	\$24,389
Atlanta Speech School - 50606	\$34,454
Atlanta STEM Academy - 11325	\$8,990
Augusta Christian Schools - 50607	\$12,423
Ava White Academy - 50609	\$14,381
Barnes Academy - 50610	\$6,982
Bedford School - 50612	\$17,870
Benjamin Franklin Academy - 11152	\$31,713
Berean Christian Academy - 11290	\$4,750
Berean Christian Junior Academy - 11166	\$6,248
Bible Baptist Christian School - 50613	\$6,521
Bible Baptist School - 11168	\$5,960
Blessed Trinity Catholic High School - 11169	\$11,850
Braddy Preparatory Academy - 50615	\$10,574

GSNS Private School	Average Tuition Cost
Brandon Hall - 50617	\$29,750
Braselton Christian Academy - 11215	\$9,600
Bridgeway Christian Academy - 50618	\$10,580
Brookwood Christian Language School - 50620	\$13,000
Brunswick Christian Academy - 50621	\$4,711
Byne Christian Academy - 50622	\$4,440
Byron Christian Academy - 50623	\$3,667
Calvary Christian School of Columbus - 11216	\$9,145
Camp Jewell - 11156	\$15,780
Campus The - 50625	\$10,664
Campus@Columbus - 11291	\$9,608
CAN Academy - 11170	\$6,689
Carolyn Barron Montessori School - 11292	\$8,000
Center Academy - 50626	\$16,276
Central Fellowship Christian Academy - 50627	\$7,980
CH Terrell Academy - 50628	\$8,195
Chatham Academy at Royce - 50629	\$16,274
Chaya Mushka Children's Home - 11334	\$16,000
CHEROKEE CHRISTIAN SCHOOLS INC - 297	\$11,000
Christian Heritage School - 50630	\$12,895
Chryalis Experiential Academy - 50631	\$17,771
ClearWater Academy - 50632	\$20,821
Closer Look Academy - 11211	\$6,750
Clover Leaf School - 11235	\$22,141
Community Christian School - 50633	\$9,604
Community School The - 50634	\$29,600
Cornerstone Christian Academy- Royston Loc - 11218	\$8,980
Cornerstone Preparatory Academy - 50637	\$5,059
Cornerstone Schools Inc 50638	\$8,343
Cottage School The - 50639	\$24,498
Covenant Christian Academy - 50641	\$7,500
Covenant Christian Ministries Academy - 50642	\$6,520
Covington Academy - 50643	\$7,846
Creekside Christian Academy - 50644	\$5,550
CrossPointe Christian Academy - 11315	\$7,225

GSNS Private School	Average Tuition Cost
Cumberland Academy of GA - 50645	\$22,240
Cumberland Christian Academy - 11159	\$7,272
Curtis Baptist School - 11206	\$9,099
Dawson Street Christian School - 50646	\$8,615
Decatur Adventist Junior Academy - 50647	\$4,816
Dominion Christian High School - 50648	\$10,985
Duluth Adventist Christian School - 11293	\$5,901
Eagles Landing Christian Academy - 50649	\$12,791
Eaton Academy - 50650	\$16,113
Evangel Temple Christian Academy - 50652	\$4,953
Evans Christian Academy - 50653	\$7,200
Faith Baptist Christian Academy - 50654	\$3,500
Faith Christian Academy - 11335	\$6,367
Faith Christian Academy of Griffin - 50655	\$5,264
Fayette Christian School - 50656	\$6,625
Fideles Christian School - 50657	\$4,235
Foundations for the Future - 50660	\$9,430
Friendship Christian School - 50661	\$9,806
Fullington Academy - 50662	\$5,968
Furtah Preparatory School - 50663	\$10,899
Gatewood Schools - 50666	\$7,270
Gerard Preparatory Academy - 50616	\$7,984
Grace Christian Academy - 11312	\$5,725
GracePoint School - 11219	\$19,071
Greater Atlanta Adventist Academy - 11161	\$6,517
Green Pastures Christian Schools - 50668	\$5,600
Greenforest McAlep Christian Academy - 50670	\$8,146
Griffin Christian High School - 11220	\$4,740
Hayden's Way - 50671	\$11,000
Heart of Hope Academy - 50672	\$18,000
Heirway Christian Academy - 11221	\$5,653
Heritage Christian Academy - 11208	\$6,910
Heritage Christian School - 50673	\$8,963
Hess Academy - 11295	\$15,854
Hirsch Academy - 50674	\$27,385

GSNS Private School	Average Tuition Cost
Holy Innocent's Episcopal School - 50675	\$24,300
Holy Spirit Preparatory School - 50676	\$19,399
Hope Springs Christain Learning Center - 11158	\$9,240
Horizon Christian Academy - 50681	\$9,819
Horizon Schools - 11337	\$11,250
Howard School - 50683	\$29,704
Imhotep Academy - 11223	\$8,800
Immaculate Conception Catholic Schools - 11338	\$16,400
In His Image Christian Academy - 11174	\$7,500
Jacob's Ladder - 50687	\$31,998
John Coble Elementary - 50688	\$5,050
John Hancock Academy - 50689	\$6,000
Joseph Sams School - 50690	\$18,619
Kaleidoscope ABA Inc - 50691	\$24,300
Kingfisher Academy - 50693	\$8,250
King's Way Christian School - 11297	\$11,943
Lafayette Christian School - 50694	\$13,102
LaGrange Academy - 11339	\$8,552
Legacy Community Academy - 50619	\$7,381
Life Christian Academy - 11299	\$7,261
Light of the World Christian Academy of Atlanta - 50696	\$8,658
Link School The - 11322	\$10,650
Lionheart School - 50699	\$25,643
Lithia Christian Academy - 50700	\$6,533
Living Way Christian Academy - 11153	\$7,000
Loganville Christian - 11300	\$9,333
Lyndon Academy - 50701	\$12,800
Maranatha Christian Academy - 11224	\$8,438
Masada Day and Preparatory School - 11225	\$8,725
McGinnis Woods Country Day School - 50702	\$10,867
MDE School LLC - 11157	\$19,000
Memorial Day School - 50703	\$7,844
Metropolitan Christian Schools - 11365	\$7,500
Mill Springs Academy - 50704	\$22,407
Miller's Military Academy - 50705	\$9,600

GSNS Private School	Average Tuition Cost
Mohammed Schools of Atlanta - 436	\$5,531
Montessori Academy at Sharon Springs - 50707	\$8,798
Montessori Children's House of North Forsyth - 50708	\$7,500
Montessorri at Vickery - 11340	\$8,700
Mount Bethel Christian Academy - 11341	\$11,050
Mount Carmel Christian School - 50710	\$10,447
Mount de Sales Academy - 50711	\$11,968
MOUNT PARAN CHRISTIAN SCHOOL - 340	\$16,814
Mount Pisgah Christian School - 50712	\$16,893
Mount Vernon Presbyterian School - 11154	\$19,381
Mountain Area Christian Academy - 50713	\$9,267
New Beginning Christian School - 50714	\$5,375
New Creation Christian Academy - 50716	\$4,933
New Life Academy - 11313	\$8,500
New Life Technical Academy - 11226	\$7,500
North Cobb Christian School - 50717	\$12,224
Notre Dame Academy - 11321	\$11,200
Omega Learning Center- Acworth Loc - 50719	\$9,973
Omega Learning Center- Douglasville Loc - 50720	\$8,895
Omega Learning- Marietta Loc - 50721	\$10,100
Omega Learning- Suwanee Loc - 11301	\$9,500
Omega Lrng Center- Indian Hills - 11318	\$8,875
Omega Lrng Center- Woodstock - 11319	\$9,980
Omega Private Academy - 11342	\$9,980
Our Lady of Mercy Catholic HS - 50722	\$11,709
Paideia School - 50724	\$22,320
Peachtree Academy Private School - 50726	\$6,878
Peoples Baptist Academy - 11160	\$6,772
Perimeter Christian School - 50727	\$9,593
Phyl's Academy of Preparatory School - 50728	\$8,500
Piedmont School of Atlanta - 11317	\$22,800
Porter Academy - 50729	\$17,585
PRINCE AVENUE CHRISTIAN SCHOOL - 372	\$8,412
Providence Christian Academy - 50731	\$17,417
Renaissance Christian Academy - 11357	\$6,600

GSNS Private School	Average Tuition Cost
Riverside Military Academy - 50732	\$29,043
Robert Toombs Christian Academy - 11228	\$5,139
Sage School - 50734	\$18,265
Saint Andrew's School - 11303	\$10,458
Saint Anne-Pacelli Catholic School - 11231	\$6,933
Saint Francis Cabrini Catholic School - 11304	\$4,792
Saint George's Episcopal School - 11305	\$9,400
Saint John Academy - 11320	\$6,731
Saint Joseph Catholic School - 50736	\$6,498
Saint Joseph's Catholic School - 11232	\$7,403
Saint Martin's Episcopal - 11306	\$18,650
Schenck School - 50740	\$30,237
Sherwood Christian Academy - 50741	\$9,430
Shiloh Christian Academy - 11233	\$4,910
Shiloh Hills Christian School - 50742	\$7,194
Shoal Creek Adventist School - 11363	\$4,200
Skipstone Academy - 50743	\$5,483
Sola Fide Lutheran School - 11234	\$5,033
Solid Foundation - 50744	\$7,600
Solid Rock Academy - 50745	\$9,164
Sophia Academy - 50746	\$21,283
Southside Christian School - 50748	\$5,298
Southwest Atlanta Christian Academy - 50749	\$9,450
Sparks Christian Academy - 50750	\$8,054
Special Needs School of Gwinnett - 50751	\$10,997
ST. FRANCIS DAY SCHOOL - 272	\$18,060
ST. PAUL LUTHERAN SCHOOL - 923	\$6,897
Stepping Stones Educational Therapy Ctr Inc 50752	\$8,221
Strong Rock Christian School - 11307	\$11,252
Strong Wall Academy - 50754	\$8,300
Summit Autism Center of Atlanta - 50755	\$59,175
Tattnall Square Academy - 50756	\$10,663
The Bridge Academy - 11361	\$1,000
The Bridge of Georgia School - 11362	\$8,008
The Children's School - 11344	\$19,550

GSNS Private School	Average Tuition Cost
The Epstein School - 11345	\$23,800
The Friends School of Atlanta - 50758	\$19,244
The Heritage School - 11329	\$14,900
The Lighthouse - 50759	\$10,493
The SAE School - 11302	\$9,665
The Swift School - 50761	\$24,298
TLE Christian Academy - 50762	\$8,895
Torah Day School of Atlanta - 50763	\$14,017
Trinity Christian School of Sharpsburg - 50765	\$9,525
Trinity Prep of Loganville - 11210	\$8,061
Trinity School - 11237	\$9,850
Unity Christian School - 50766	\$9,606
Urban Christian Academy - 11346	\$5,535
Veritas Classical Schools - 50767	\$8,548
Victorious Kidz Christian Academy - 50768	\$5,325
Victory World Christian School - 50769	\$6,333
Waldorf School of Atlanta - 50770	\$15,300
Waverly Hall Christian Academy - 50771	\$5,500
Westminster Christian Academy - 50772	\$10,329
Westminster Schools of Augusta - 50773	\$12,800
Westridge Christian Academy - 11309	\$8,035
Whitefield Academy - 11162	\$19,800
Wildwood Christian Academy - 50774	\$9,700
William and Reed Academy - 11347	\$11,750
Wilson Academy - 11324	\$6,985
Woodfield Academy Inc 50775	\$11,155
Woodward Academy - 149	\$24,889
Yeshiva Ohr Yisrael of Atlanta - 11308	\$17,750
Grand Total	\$13,382